

# **High Precision Torque Sensor**

for non-rotating applications

# **MODEL 8630**





Model 8630 Flange-mounted



Model 8630 Bracked-mounted



Model 8630 with USB interface

# Highlights

- Measuring ranges from 0 ... 2 N·m up to 0 ... 200 N·m
- Linearity error ≤ 0,1 % F.S.
- Internal square and external square
- Standardized output signal
- Tare function, filter and average values configurable
- Insensitive to side loads thanks to built-in support bearing

### **Options**

- Output signal ±10 V / USB
- burster TEDS
- Bracket or flange adapter offers choice of mounting options
- Dual-range model

### **Applications**

- Testing screw-fastening tools
- Logging data for specified release torques
- Measuring the tightening torque of screw connections
- Acquisition of breakage moments on screw caps

# **Product description**

This high-precision torque sensor can be used to perform both static and dynamic measurements on non-rotating parts. The internal and external square drive design make this sensor especially easy to fit in existing or new screw-fitting applications.

Quality assurance and monitoring of screw-fastening tools are just two applications that can take full advantage of sensor features such as USB port, built-in amplifier and side-load absorbing bearings.

With no rotating parts, this sensor needs no maintenance when used correctly.

Available accessories include mounting brackets and flange adapters, which enable quick, easy and practical integration of the sensor into existing or newly developed setups and test benches.

The strain-gauge based sensor's modular design allows precise configuration for the desired application.

With the integrated amplifier option, the sensor directly supplies a voltage signal of 0 ...  $\pm$  10 V that is proportional to the torque. The sensor can be configured via the micro-USB interface, providing access to, for example, a filter frequency setting, averaging, and a tare function. Measurements via USB in addition to the voltage output are available with the USB measurement option. The sensor comes with the DigiVision software for performing measurements and data archiving, with drivers additionally available e.g. for LabVIEW. Integration into custom software is possible via DLL. Examples can be found on our website www.burster.com

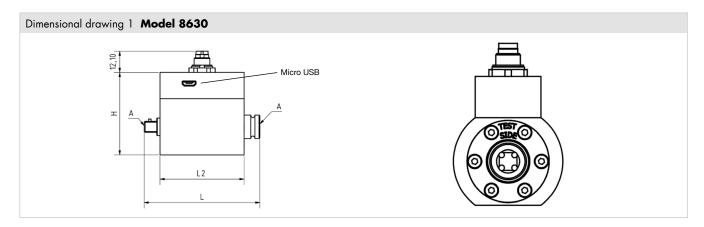
The burster TEDS option (electronic data sheet, memory chip with sensor-specific data) allows rapid configuration of compatible evaluation units (instrumentation amplifier, indicator, ...).

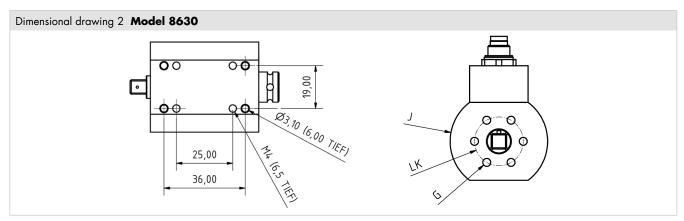
# 3055-008630EN-5699-071527

8630	-	5002- VXXXXX	5005- VXXXXX	5010- VXXXXX	5020- VXXXXX	5050- VXXXXX	5100- VXXXXX	5200- VXXXXX					
Measuring range calibrated in N·m		0	F.	10	20	50	100	200					
from 0		±2	±5	±10	±20	±50	±100	±200					
Assument				Higher me	asuring ranges	on request.							
Accuracy					0.1 % F.S.								
Relative non-linearity Relative hysteresis					0.1 % f.S.								
Tolerance of sensitivity			0.1 % F.S. 0.1 % F.S.										
Maximum axial load	[N]	800											
Maximum radial load	[N]	800	300	1300		50		50					
Spring constant	[N·m/rad]	280	1070	2500	5880	14700	29400	68900					
Mass moment of inertia	[10-6	200	10/0	2300	3660	14700	29400	06900					
measuring side	kg*m²]	0,57	0,73	0,9	12,15	13,7	44,7	51,66					
Electrical values with	nout am	plifier / USB											
Bridge resistance (full bridge)					1000 Ω								
Excitation voltage					5 V								
Max. excitation voltage					10 V								
<b>Environmental condi</b>	itions w	ithout amplif	ier / USB										
Range of operating and nominal temperature				-	20 °C +80 °C	С							
Sensitivity of temperature effects					ero 0.015 % F.S I value 0.010 %	•							
Electrical values with	n amplif	ier/USB		0	. , , , , , , , , , , , , , , , , , , ,	,,							
Rated supply voltage range					5 30 V DC (or 5 V via USB	1							
DC power consumption					approx. 1 W	1							
Output voltage at ± rated torque					±10 V								
Output resistance					< 500 Ω								
Insulation resistance				zero	(binding capal	oility)							
-3 dB cut-off frequency					5000 Hz	71							
Ripple					< 50 mV <sub>ss</sub>								
Calibration signal					10.00 V DC								
Environmental condi	tions w	ith amplifier/	USB										
Range of operating and nominal temperature				-	20 °C +60 °C	С							
Sensitivity of temperature effects					ero 0.015 % F.S I value 0.010 %								
Mechanical values				Siiio									
Dynanic overload safe				up to 7	0 % from nomin	al value							
Max. operation torque ≥0,2 N·m				•	% of nominal to								
Breakaway torque				300	% of nominal to	orque							
Alternating load					% of nominal to	•							
Other		5002	5005	5010	5020	5050	5100	5200					
Material:		3002		Housing: m	ade of anodize ft: steel shell 1.4	d aluminium	3100	3200					
Protection class					c. EN 60529, IF								
Weight	[g]	139 219 354											

### Geometrie

8630	-	5002- VXXXXX	5005- VXXXXX	5010- VXXXXX	5020- VXXXXX	5050- VXXXXX	5100- VXXXXX	5200- VXXXXX				
L	[mm]		66		8	10	100					
L2	[mm]		48		5	5	65					
Н	[mm]		47		6	3	79					
ØJ	[mm]		40		5	55	70					
LK	[mm]		20		2	.5	41					
Α	[mm]		6.3 (1/4")		10 (3	3/8")	12.5 (1/2")					
G	[mm]		M4		N	16	M8					
Mounting												
Mounting instructions		Do not exceed the permitted axial and radial forces during fitting and operation (see technical data).  Please refer to our operating instructions for detailed information www.burster.com.  Do not use the housing as a means of absorbing torque.										





Holes on the sensor underside only up to 10 N.m. For detailed dimensions, including with fitted flange or bracket, you can find sensor CAD data on our website www.burster.com.

# **Electrical values**

7-pin miniature connector, additionally micro-USB interface for configuration/measurement (Option, USB connection cable included)

Pin	Assignment without electronic	Assignment with electronic
1	Bridge supply -	Supply GND
2	Bridge supply +	Supply +5 30 V
3	Shield	Shield
4	Signal +	Output signal ±10 V
5	Signal -	Output signal GND
6	TEDS I/O (option) / NC	Control signal
7	TEDS GND (option) / NC	Switching between ranges (option)



# 3055-008630EN-5699-071527

# Flange-mounted model



The flange adapter allows easy integration of the sensor in existing equipment with a flange connection. When ordered with the sensor, the flange adapter comes pre-fitted; please refer to order code.

# Alternatively it can be ordered separately as an accessory.

Please refer to the accessories data sheet 8600-Z00X.

# Torque sensor with built-in USB port (option)



This sensor model comes with a USB port in addition to the  $0 \dots \pm 10 \text{ V}$  output. Two versions are available:

- ± 10 V output signal, USB used solely for configuration
- ± 10 V output signal, USB used for both configuration and measurement

When a USB-based measurement is launched, the analog output signal is disabled because it is not possible to use both forms of output simultaneously.

With both versions, the measurement signal can be tared, averaged or filtered. These functions can be set up and/or activated via USB and the free version of DigiVision.

# DigiVision configuration and analysis software

### Features

- Can be used to actuate tare function, with value stored in sensor
- Configuration options for averaging and filters; value stored in sensor
- Intuitive user interface
- Automatic sensor identification
- Sensor calibration data readout

# DigiVision Light PC software

DigiVision configuration and analysis software max. 200 measured value/s for one sensor (freely available on our website)

## **DigiVision Standard PC software**

DigiVison configuration and analysis software up to 16 channels

Model 8630-P100

# **PC-Software DigiVision Professional**

DigiVision configuration and analysis software including maths functions; up to 32 Model 8630-P200

### **Bracket-mounted model**



The bracket provides a quick-to-fit and stable fixture for the sensor. When ordered with the sensor, the bracket comes pre-fitted; please refer to order code.

# Alternatively it can be ordered separately as an accessory.

Please refer to the accessories data sheet 8600-Z001.

# **Dual-range version**

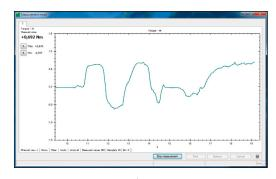




With integrated amplifier, the dual-range option can be selected. The following subdivisions are available:

Graduation:	1:2	1:4	1:5
	Upper so	cale value of sec	ond range
2 N·m	1 Nm	0.5 Nm	-
5 N⋅m	-	-	1 Nm
10 N·m	5 Nm	-	2 Nm
20 N⋅m	10 Nm	5 Nm	-
50 N⋅m	-	-	10 Nm
100 N⋅m	50 Nm	-	20 Nm
200 N⋅m	100 Nm	50 Nm	-

The second, smaller measuring range can be activated via USB or by applying the operating voltage to pin 7.



# USB measurement option

- Numerical & graphical display and measurement of the physical torque value
- Practical start and stop trigger functions
- 4 limits can be configured for each measurement channel
- MIN/MAX value acquisition
- Automatic scaling
- Measurement reports can be saved as Excel or PDF file
- Archive viewer for displaying sets of curves
- X Multichannel measurements, even with different sensors (e.g. 9206, 8631, 8661) available with standard version

# **Accessories**

Order code	
9900-V594	Mating connection 7 pin
9900-V596	Mating connection 90°-angle
99594-000A-0150030	Connecting cable, length 3 m, other end free
99596-000A-0150030	Connecting cable, length 3 m, plug with 90°-angle, other end free
99141-594A-0150030	Connecting cable for burster desktop instruments with 12 pin socket, length 3 m
99209-586C-0510030	Connecting cable for model 9235, model 7281 and model 9311, length 3 m
9900-K358	Micro USB cable, length 1.8 m
8630-Z003	Adapter internal square - internal square 1/4"
8630-Z004	Adapter internal square - internal square 3/8"
8630-Z005	Adapter internal square - internal square 1/2"
8630-Z006	Adapter external square - external square 1/4"
8630-Z007	Adapter external square - external square 3/8"
8630-Z008	Adapter external square - external square 1/2"
8630-P100	DigiVision Standard configuration and analysis software; up to 16 channels
8630-P200	DigiVision Professional with additional configurable maths channel; up to 32 channels
	DigiVision Light configuration and analysis software, max. 200 measured value/s for one sensor (freely available on our website)
8600-Z00X	Flange-mounted or Bracket-mounted, see accessories data sheet 8600-Z00X

# **Calibration**

Manufacturer Calibration Certificate (WKS)									
	Special calibration for clockwise or/and counter clockwise direction torque, in 20 % steps of range up and down.								
<b>DAkkS Calibration C</b>	ertificate								
	DAkkS calibration certificate per DIN 51309, clockwise and/or anticlockwise torque, with eight steps spaced across the measurement range, increasing and decreasing.								



# **Order Code**

	Measuring Range					Co	de										
	0	±2	N⋅m		5	0	0	2									
	0	±5	N·m		5	0	0	5									
	0 .	±10	N·m		5	0	1	0									
	0	±20	N·m		5	0	2	0									
	0	±50	N⋅m		5	0	5	0									
	0 .	±100	$N \cdot m$		5	1	0	0									
	0	±200	N·m		5	2	0	0					Standar	d			
											0	0	0	1	0		
8	6	3	0	_	Х	Х	Х	Х	-	V		0			0		
Dua Dua	l-range	version version	, graduc , graduc , graduc	ation 1:4	4	neasurir	ng rang	e 5 N·m			3 4						
Outp	out volta	age 10	V incl. c	onfigur	ation US	В							0				
Outp	out volta	age 10	V incl. L	JSB con	figuring	and me	asuring	USB									
Outp	Output signal standardized, mV/V																
Output signal, mV/V with TEDS												4					
Varsio	ersions																
		are/Exte	ernal sai	ıare										1			
														5			
				Internal square/External square Internal square/Flange-mounted										J			

